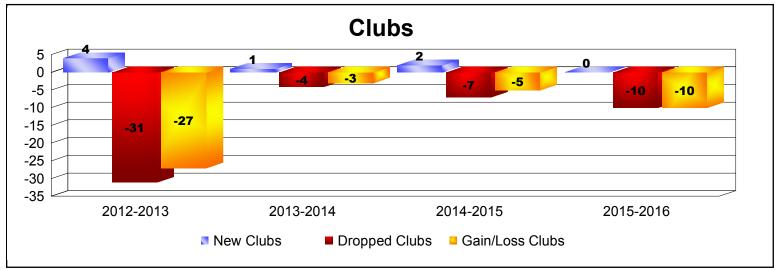
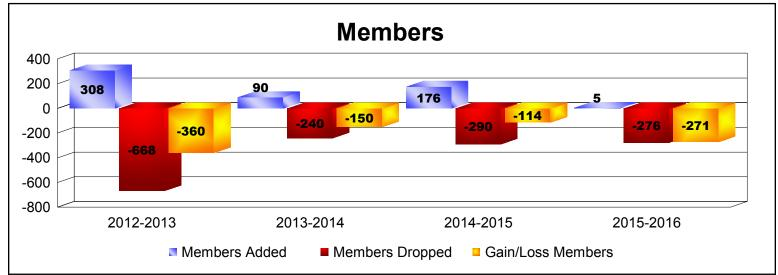
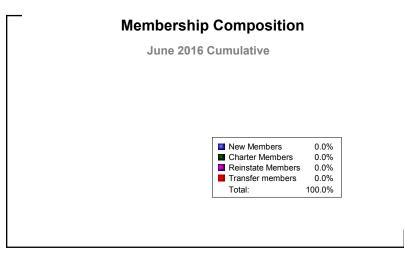
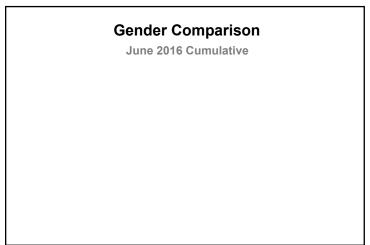
Disbanded DistrictsAs of June 2016 Cumulative

Year	New Clubs	Dropped Clubs	Gain/ Loss Clubs	New Members	Charter Members	Reinstate Members	Transfer Members	Total Member Added	Total Members Dropped	Gain/ Loss Members
2012-2013	4	-31	-27	157	97	54	0	308	-668	-360
2013-2014	1	-4	-3	30	34	26	0	90	-240	-150
2014-2015	2	-7	-5	67	81	28	0	176	-290	-114
2015-2016	0	-10	-10	5	0	0	0	5	-276	-271
Average	2	-13	-11	65	53	27	0	145	-369	-224









MBR0065 Page 1 of 1 7/21/2017 12:51:23PM